

Disclaimer

This presentation has been prepared and issued by Aeropuertos Argentina S.A. solely for your information. By attending the meeting and viewing this presentation, you agree to be bound by the following limitations. For the avoidance of doubt, references to the Company shall be deemed to include any successor thereto.

This presentation does not constitute or form part of any offer or invitation to sell or issue, or any solicitation of any offer to purchase or subscribe for any common shares or any other securities of the Company, nor shall it or any part of it, nor the fact of its distribution, form part of or be relied on in connection with any contract or investment decision relating thereto. This presentation does not constitute a recommendation regarding the securities of the Company.

This document and its contents are confidential and may not be further copied, distributed or passed on, directly or indirectly, to any other person or published or reproduced directly or indirectly, in whole or in part, by any medium or in any form for any purpose.

Neither this document nor any part or copy of it may be taken or transmitted into or distributed in or into, directly or indirectly, the United States, its territories or possessions or Canada. Any failure to comply with these restrictions may constitute a violation of US or Canadian securities laws, respectively. The distribution of this document in jurisdictions other than U.S. or Canada may also be restricted by law, and persons into whose possession this document comes should inform themselves about, and observe, any such restrictions.

This document is not an offer of securities for sale in the United States or elsewhere. The Company's common shares have not been registered under the United States Securities Act of 1933 (the "Securities Act") and may not be offered or sold in the United States unless they are registered under the Securities Act or pursuant to an exemption from, or in a transaction not subject to, the registration requirements of the Securities Act.

The information in this presentation has not been legally verified by the Company, its advisers or any other person and may be subject to updating, completion, revision and amendment and such information may change materially. This presentation speaks at the date hereof. No representation or warranty, express or implied, is or will be made by or on behalf of the Company, its advisers or any of their respective directors, officers or employees, or any other person as to the accuracy, completeness or fairness of the information or opinions contained in this presentation and any reliance you place on them will be at your sole risk. In particular the market data has been obtained by the Company from third party sources. Whilst the Company has compiled and extracted the market data, it can provide no assurances of the accuracy and completeness of such information and take no responsibility for such data. The Company is under no obligation to update or keep current the information contained in this presentation and any opinions expressed in it are subject to change without notice. None of the Company, its advisers or any of their respective members, directors, officers or employees nor any other person accepts any liability whatsoever for any loss howsoever arising from any use of this presentation or its contents or otherwise arising in connection therewith.

Statements, beliefs and opinions contained in this presentation, particularly those regarding the possible or assumed future or other performance of the Company, industry growth or other trend projections, are or may be forward looking statements, beliefs or opinions and reflect the Company's current expectations and projections about future events and are subject to risks and uncertainties that may cause actual results to differ materially. By their nature, forward-looking statements involve a number of risks, uncertainties and assumptions that could cause actual results or events to differ materially from those expressed or implied by the forward-looking statements. These risks, uncertainties and assumptions could adversely affect the outcome and financial effects of the plans and events described herein. These risks and uncertainties include, among other factors, changing business or other market conditions and the prospects for growth anticipated by the management of the Company. These and other factors could adversely affect the outcome and financial effects of the plans and events described herein. As a result, there can be no assurance that projected results or developments will be attained and you are cautioned not to place undue reliance on such forward-looking statements. The Company, its advisers and each of their respective directors, officers and employees disclaim any obligation to update the Company's view of such risks and uncertainties or to publicly announce the result of any revision to the forward-looking statements made herein, except where it would be required to do so under applicable law.

By attending the presentation to which this document relates you will be taken to have represented, warranted and undertaken that: (i) you have read and agree to comply with the contents of this notice, including, without limitation, the obligation to keep this presentation and its contents confidential and (ii) you will not at any time have any discussion, correspondence or contact concerning the information in this presentation with any of the directors or employees of the Company or its subsidiaries nor with any of its suppliers, customers or partners without the prior written consent of the Company.



Highlights



2038

CONCESSION ENDS. STARTED IN 1998



42.3M

PASSENGERS BY YEAR (2023)



35

OF 56 TOTAL AIRPORTS IN ARGENTINA



2770

EMPLOYEES
As of Mar 2024



+90%

COMMERCIAL AIR
TRAFFIC IN ARGENTINA



85%

DOLLAR-LINKED REVENUES



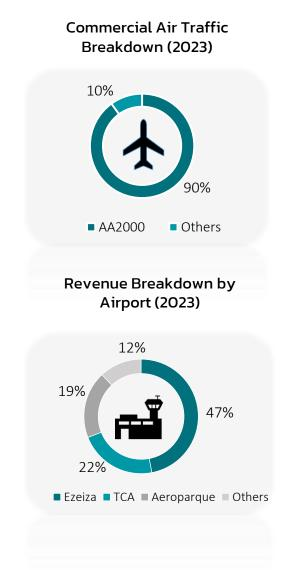
Leading Airport Operator in Argentina Managing +90% of Air Traffic

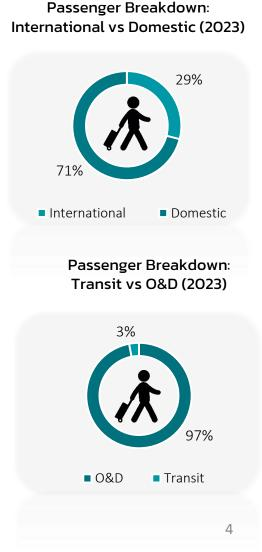
Aeropuertos Argentina continues to manage +90% of Argentina's air traffic under its concession until 2038.

Company Highlights

- Operates +90% of Argentina's air traffic with 35 of the 56 airports in the Argentine national airport system
- ~85% of revenues are USD or USD-linked
- Long term airport operator concession since 1998, extended until 2038 after concession extension achieved in December 2020
- Significant barriers to entry with no competing hubs
- Uniquely positioned to seize Argentina's economic development and airport growth
- Proven resiliency across economic and political cycles by operating through different administrations
- Supported by an experienced Sponsor and Controlling Shareholder



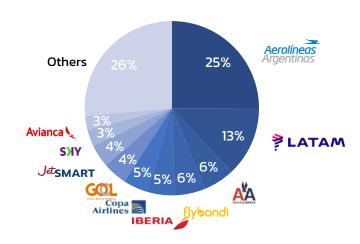




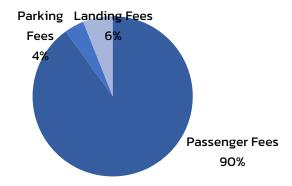


Diversified Client base and Revenue mix

Aeronautical Customers – (FY23)



Breakdown of Aeronautical Revenues – (FY23)



Main Non-Aeronautical Customers – (FY23)





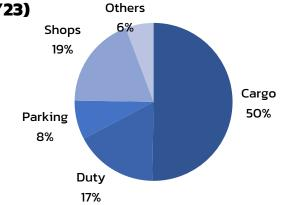
telecom



INTERCARGO



Breakdown of Commercial Revenues – (FY23) Others



Revenues by Category

60%

Aeronautical Revenues 40%

Commercial Revenues

Revenues by Currency

85%

Dollar-linked Revenues

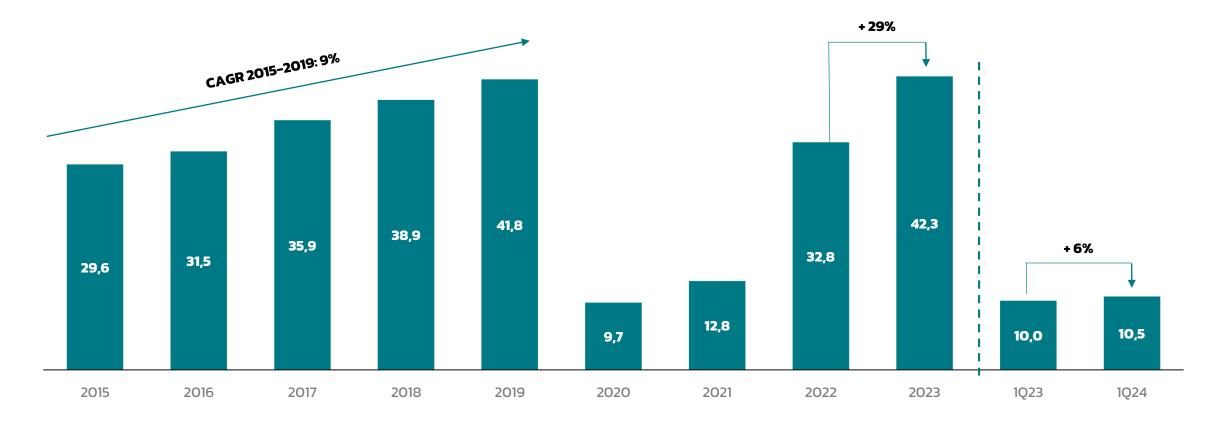
- √International passenger & aircraft fees
- ✓ Duty free (Dufry)
- ✓ Cargo duties (TCA)
- √Space rental
- √Others



Total Passenger Traffic Evolution

Passenger Evolution

(M Pax)



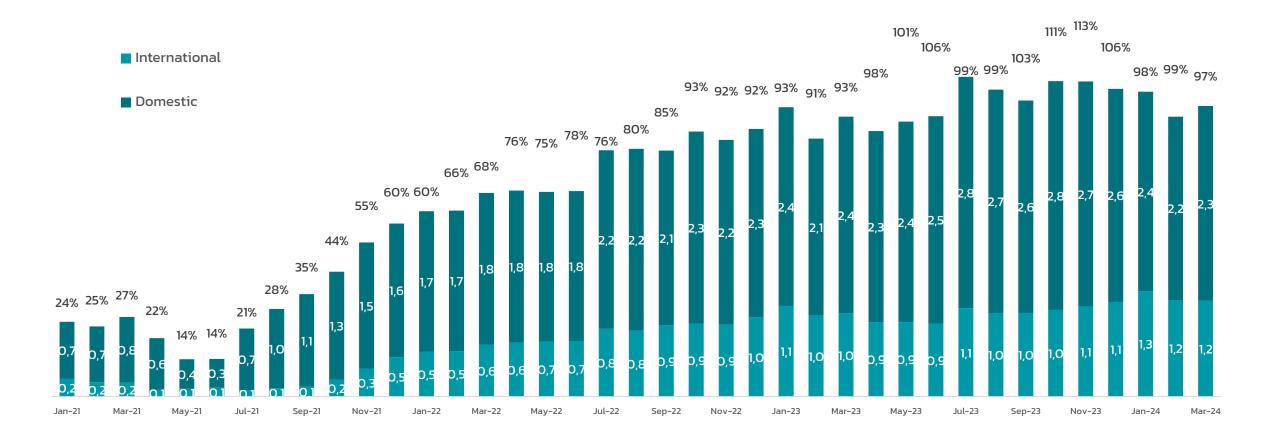


Passenger Traffic: Monthly Evolution

Total Passenger Traffic and % vs 2019

(M Pax)

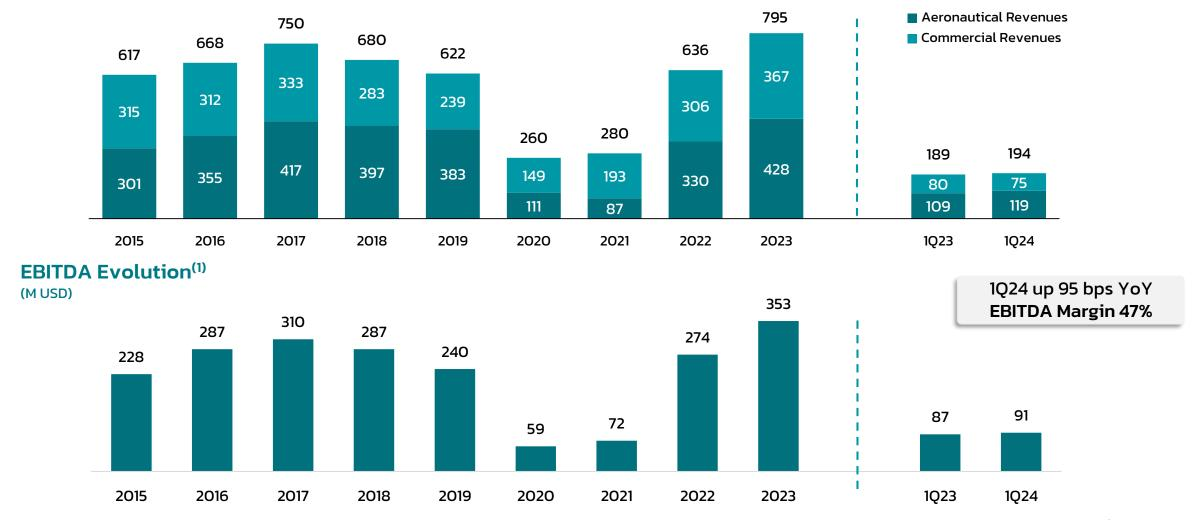
Mar 2024 vs Mar 2019 Domestic traffic: **100%** International traffic: **92%**





Revenue & EBITDA Evolution

Revenue Evolution⁽¹⁾ (M USD)





Solid Improvement in Operating and Financial Metrics

Results ⁽¹⁾	1Q23	2Q23	3Q23	4Q23	1Q24
International Passenger Traffic	2,951 k -20% vs 1Q19	2,557 k -18% vs 2Q19	2,950 k -12% vs 3Q19	3,126 k -3% vs 4Q19	3,430 k -8% vs 1Q19 +16% vs 1Q23
Cargo volume (Tn)	44 k	47 k	48 k	53 k	44 k
Revenues	\$ 189 M	\$ 191 M	\$ 204 M	\$ 211 M	\$ 194 M
Adj. EBITDA	\$ 87 M	\$ 86 M	\$ 91 M	\$ 87 M	\$ 91 M
Cash & Equivalents (total) ⁽²⁾	\$ 156 M	\$ 168 M	\$ 194 M	\$ 173 M	\$ 191 M

¹⁾ All figures shown in this presentation exclude the impact of IAS29.

²⁾ Starting 1Q2024 Total Cash & Equivalents exclude the repurchase of AA2000 local debt in the secondary market



AA2000 Main Investments



Ezeiza New Passenger Terminal for Departures (April 2023)



San Rafael Runway and lighting system (April 2023)



Resistencia Runway and taxiways repaving (May2023)



Rio Hondo Runway and new lighting system (September 2023)



San Fernando New Control Tower (September 2023)



San Rafael Lighting system (March 2024)

New Departure Terminal – Ezeiza Airport



230M USD total investment

2,500 employees involved

50,000m² overall dimension

12,000 m² main hall access

4,000 m² to immigration security checkpoints

100% renewable energy supply

150 check-in counters

68 self check-in kiosks

24 self-baggage drop

http://bit.ly/3zDdXeJ



Main works in progress



Aeroparque

Investment: New South Remote Platform; & International/ Domestic connection expansion & New road square over the Coastline.

Estimated opening: August & November & December 2024



Santa Rosa

Investment: New Passenger Terminal
Estimated opening: June 2024



Río Hondo

Investment: New Passenger Terminal

Estimated opening: November 2024

CAPEX Commitment



Mandatory CAPEX program for expansion projects agreed in 606.5M USD (VAT included), in two phases:

- i. Phase 1: 406.5M USD by 2024
- ii. Phase 2: annual investments of 50M USD between 2024 and 2027-> total 200M USD

Investment as of March 2024	Phase 1
Preferred shares	\$174 mm
Works executed	\$217 mm
Remaining investment	\$15 mm



As of March 2024, works construction contracts were awarded for 288M USD of which 217M USD have been executed. Remaining phase 1 investment will be executed in 2024



Investment between 2028 and 2038 to be defined based on operational needs of AA2000 taking into consideration the economic equilibrium of the concession.



Financial position & Debt profile

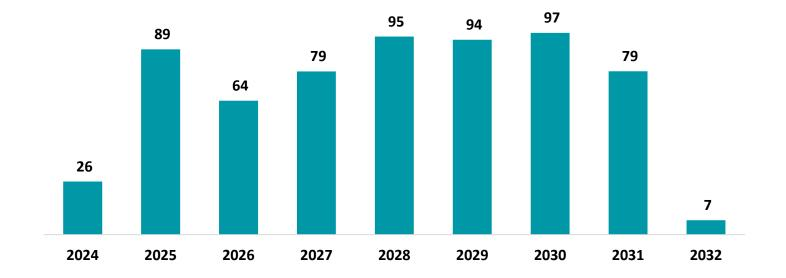


Financial Debt Overview

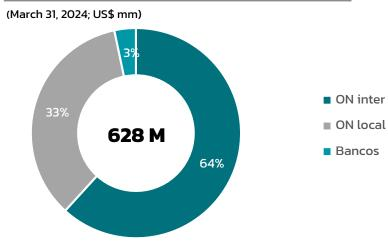
- Cash position of \$191 M as of March 31, 2024 including cash and temporary investments, mainly held in dollars in local accounts.
- Investments mainly in dollar-linked bonds, to protect liquidity amid currency volatility
- Total debt was \$628 M as of 1Q2024
- Net debt to LTM Adjusted EBITDA improved, reflecting the recovery in Adjusted EBITDA

Principal payments schedule

(March 31, 2024; US\$ mm)

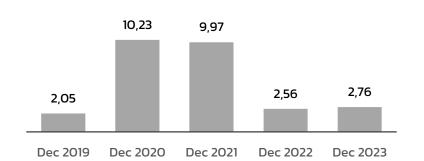


Debt breakdown



Leverage Evolution

Total Debt / EBITDA





Financial Debt - Breakdown by instrument as of March 31, 2024

Instrument	Currency	Interest Rate (%)	Maturity	Outstanding (Mar-2024)
International Bonds				404.0
Series 2017	USD	6.875%	Feb-27	15.0
Series 2020	USD	6.875%	Feb-27	54.1
Class I Series 2021	USD	8.5%	Aug-31	272.9
Class IV	USD	9.5%	Nov-28	62.0
Bonos Locales				203.9
Class V	USD	5.5%	Feb-32	138.0
Class VI	USD	2.0%	Feb-25	27.0
Class IX	USD	0.0%	Aug-26	21.0
Class X	USD	0.0%	Jul-25	17.9
Bank Loans and Overdrafts				19.7
Syndcated Bank Loans	USD	8.5%	Nov-24	6.7
Offshore Loan ICBC	USD	SOFR+7.9%	Oct-25	10.0
Provincia Bank	USD	7.0%	Apr-24/Jul-24	0.3
Citibank Overdrafts	ARS	76.0%	Nov-24	2.1
Import Financing ICBC	USD	12.9%	Dec-24	0.6
Total debt				627.6
Cash position (including investments)				191.0
Net debt				436.6





Closing remarks

Aeropuertos Argentina In Summary



Largest Airport Operator in Argentina (+90% of total country airport traffic). Barriers to entry and no competing hubs.


Deep Operating Know-How Driving a Successful Business Model (over 20 years, operating 35 airports).

High Growth Potential from Macro and Industry Growth.

Remaining concession term of 15 years, after a 10-year extension approved in December 2020.

Solid Financial Position with Strong and Predictable Cash Generation.

Experienced Management Team with a Long-dated Track Record and Strong Commitment from our Shareholder



CFO

Patricio Benegas

Email: pbenegas@aeropuertosargentina.com

Phone: +5411 4852-6931

IR Contact

Gimena Albanesi

Email: galbanesi@aeropuertosargentina.com

Phone: +5411 4852-6411